Studio Sessions



Hello.

Enjoy the certainty of our fixed-price packs!

Get in touch →

O1

Course Creator Pack

Turn your repeatable, valuable information into profitable video content that can be sold at scale.

O2

Client Journey Pack

Use video to automate repetitive client journeys, or simply create helpful website content.

03

Brand Explainer Pack

Create meaningful connections with your audience by capturing what makes your brand special.

SEE PACK

SEE PACK

SEE PACK


01

Course Creator Pack

Turn your repeatable, valuable information into a profitable video course that can be sold at scale, to help you and your business grow.

AU \$9,600.00

Incl. GST



What's Included

✓ Filming Session

A filming session of up to 8 hours in our studio, where you deliver your course content directly to camera.

√ 90 Minutes of Edited Video

Up to 90 minutes of edited content that can be divided between ten videos or less (whatever suits your course best), with simple slides and text animations that can be overlaid to accompany your videos.

✓ Captions

All final video content will be accompanied with captions, to ensure full accessibility to your video course.

Optional Pack Extras

Course Promo Video + AU \$1,200.00

Make sure people know about your course with a 30-60 second promotional video that you can use to advertise on social media.

Custom Animations + AU \$800.00


Add some extra flare to your videos with custom title animations and overlays that are specific to your branding.

SEE MORE EXTRAS

02

Client Journey Pack

Save time by using video to automate repetitive client journeys such as sales funnels and client intakes, or simply create helpful website content to enhance the experience for new customers and clients.



What's Included

✓ Filming Session

A filming session of up to 5 hours in our studio, where you deliver your client journey content directly to camera.

√ 15 Minutes of Edited Video

Up to 15 minutes of edited content that can be divided between eight videos or less, with simple slides and text animations which can be overlaid to help guide your clients along their journey.

✓ Captions

All final video content will be accompanied with captions, to ensure everybody can follow along, even with the sound off.

Optional Pack Extras

Brand Explainer Video + AU \$1,400.00

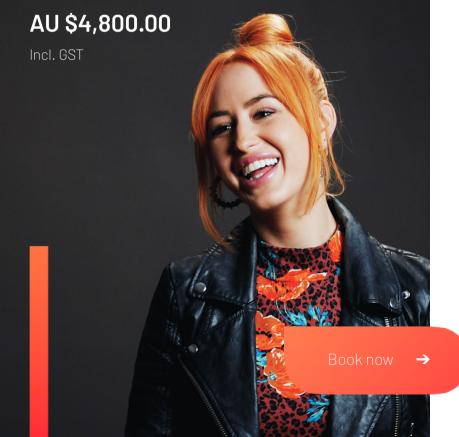
You're on a roll, so film a Brand Explainer video to help your audience better understand what makes your brand so special.

SEE MORE EXTRAS

03

Brand Explainer Pack

Create an emotional connection with your audience by capturing the people that make your brand special through team interviews, to ultimately foster long term clients and customers.



What's Included

✓ Filming Session

A filming session of up to 5 hours in our studio, where we capture the story of your brand through interviews of you and your team.

✓ Brand Explainer Video

A 3-5 minute video that explores what makes you, your team and your brand special by telling your story through team interviews.

✓ Brand Explainer Video Alt. 60 Second Edit

An alternate edit of your main video, designed to encourage your social media audience to visit your website and view the full video.

✓ Captions

All final video content will be accompanied with captions to ensure everybody can follow along, even with the sound off.

Extras

SEE ALL EXTRAS

You might as we

Optional Extras

On Location Shoot + from AU \$600.00

If you have a space that you want to show off, then have us come out and film you there. Travel fees may apply for locations more than 60km from our address.

Portrait Photography Session + AU \$2,200.00

A photography session conducted on location of up to 90 minutes, where 25-40 images will be received that can be used for branded content.

Logo Animation + from AU \$800.00

Add that extra flare to your videos by having your logo animated. You'll also receive the animation for use in other digital content you may have.

Foreign Language Subtitles + AU \$5.00 per minute

Reach a wider audience and ensure even those from other countries and with foreign dialects can follow along.

What happens after I book a Studio Session?

If we haven't already connected prior to you booking, we'll contact you within one business day to organise payment, revise your scripts to ensure they are film-ready and run you through everything you need to know before the cameras start rolling.

Can we customise the look of my videos?

Absolutely! We work with you before filming takes place, to ensure what is filmed aligns with your already established branding. This might mean a specific backdrop colour, a styled background or a theme that represents your brand.

Do you write the scripts for me?

You know better than anyone what you'd like to say, which is why (if your pack requires a script) we're happy to revise and collaborate with you on the scripts that you write, to ensure they will translate to the screen well.

Do I need a hair & makeup artist?

A hair and/or makeup artist is not always necessary; however film lights can occasionally exaggerate skin shine, so it may be recommended to engage a makeup artist to apply softening makeup before the shoot. We can provide a list of recommended vendors on request.

What do I wear?

Wear what makes you feel confident! That's priority numero uno. Logistically however, we love to stay away from finely striped or chequered clothing as this can cause issues on smaller screens. We also recommend bringing multiple outfits and options to see what works best on screen and give diversity across multiple videos.

Frequently asked questions.



FREE SOCIAL MEDIA STORIES PACK

Download nov

goliath

goliathproductions.com.au hello@goliathproductions.com.au +61 449 826 479

Unit 1 9-11 Brewers Street
Burpengary East QLD Australia 4505

© 2023 Goliath Productions All Rights Reserved.